

SLIM FULL CUTOFF WALL PACK

SERIES GKOWP10



Product Overview

The GKOWP10 Slim Full-Cutoff Wall Pack features a low profile design that allows for 0° to 90° tilt adjustments, for precise illumination for perimeter, entrance, stairway, and security lighting. It is fully compliant with Dark Sky requirements, minimizing glare and light pollution.







Key Features

CONSTRUCTION:

- Rugged die-cast aluminum housing.
- Housing has direct contact with the driver to help maintain low temperature and long lifespan.
- Housing is completely sealed against moisture and environmental contaminants.
- 3G Vibration rated, meeting ANSI C136.31.

FINISH:

■ The exterior is protected by a rust-resistant powder coat finish that provides superior resistance to weathering and corrosion.

OPTICS:

- In full compliance with Dark Sky requirements, minimizing light pollution.
- Light engines are available in standard 4000K and 5000K configurations.
- A range of lumen options available from 3,500 to 10,500 Lumens, replaces up to 250W metal halide.
- Impact and UV-resistant polycarbonate lens is precisely designed to give a specific light distribution, maximizing efficiency and application spacing.

ELECTRICAL:

- Universal 120-277V input voltage.
- 1-10V dimming driver(s) optional.
- THD: ≤20%, Power Factor: ≥90%.

CONTROLS:

 \blacksquare Optional button photocell for additional energy savings - P0 120-277V.

INSTALLATION

- \blacksquare Wall mount or junction box mount options are available.
- Adjustable mount allows for 0° to 90° tilt adjustments.

WARRANTY:

■ 5 Year Limited Warranty.

LISTINGS:

- UL listed for wet locations.
- Rated for ambient operating temperature -40°F to 104°F (-40°C to 40°C).



10330 Argonne Woods Dr. Ste. 200 Woodridge, IL 60517 **Phone:** 630-793-9449

Web: www.gkoled.com

Perfomance Data

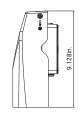
Lumen Output

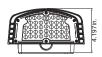
System Watts	Voltage	4000K(70CRI)		5000K(70CRI)	
		Lumens	Efficacy	Lumens	Efficacy
27W	120-277V	3600lm	133lm/W	3600lm	133lm/W
40W	120-277V	5200lm	130lm/W	5200lm	130lm/W
67W	120-277V	8800lm	131lm/W	8800lm	131lm/W
80W	120-277V	10500lm	131lm/W	10500lm	131lm/W

Dimensions & Weight

GKOWP10: 27W & 40W

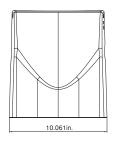


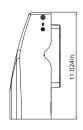


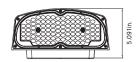


Weight: 27W: 3.35lb. 40W: 3.57lb.

GKOWP10: 67W & 80W







Weight: 67W: 6.90lb. 80W: 7.80lb.

Ordering Information

Slim Full Cutoff Wall Pack Series GKOWP10					Example:GKOWP1080W27V50KDP0D		
Fixture Type	Wattage	Voltage	ССТ	Finish	Photocell (Optional)	Dimmable (Optional)	
GKOWP10	27W	27V 120-277V	40K 4000K	D Dark Bronze	PO 120-277V Photocell	D 1-10V Dimmable	
	40W 65W		50K 5000K	B Black W White	Blank Without Photocell	Blank Non-Dimmable	
	80W						



Web: www.gkoled.com